

Figure. 2

Turning an Artisan® Pepper Mill

Supplies Needed

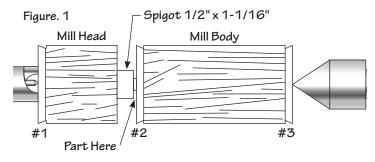
- Blank
- 1-5/8" Forstner Drill Bit
- 1-1/16" Forstner Drill Bit
- 9/32" Drill Bit
- Sandpaper/Finish
- Drill or Drill Press
- Eye and Ear Protection

Selecting the Blank

1. Select a 2-3/4" square blank that is 1" longer than the mechanism you have selected.

Mounting the Blank

- **1.** Mount the blank between centers and rough turn the blank to round. Layout the Mill Head and Mill Body on the blank and turn a 1/2" wide spigot 1-1/16" in diameter. (See Figure. 1)
- 2. Cut tenons #1, #2, and #3 as shown in Figure 1.



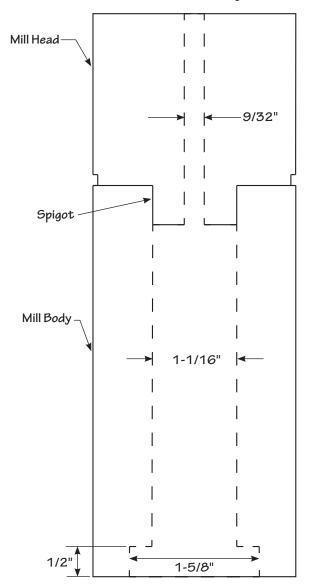
3. Part the Mill Head from the Mill Body.

Drilling the Mill Head

- **1.** Mount the Mill Head in a chuck using Tenon #1 and square the end of the spigot.
- **2.** Drill a 9/32" dia. hole through the blank Mill Head.
- 3. Remove the Mill Head from the chuck.

Drilling the Mill Body

- **1.** Mount the Mill Body in a chuck using Tenon #2 and square the end of the blank.
- **2.** Drill a 1-5/8" dia. hole 1/2" deep. (See Figure. 2)
- **3.** Drill a 1-1/16" dia. hole half way through the Mill Body.
- **4.** Remove the Mill Body from the chuck and remount the Mill Body using tenon #3.
- **5.** Finish drilling the 1-1/16" dia. hole completely through the rest of the Mill Body.
- **6.** Remove the Mill Body from the lathe.



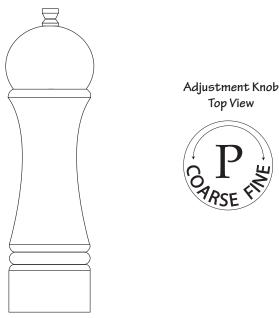
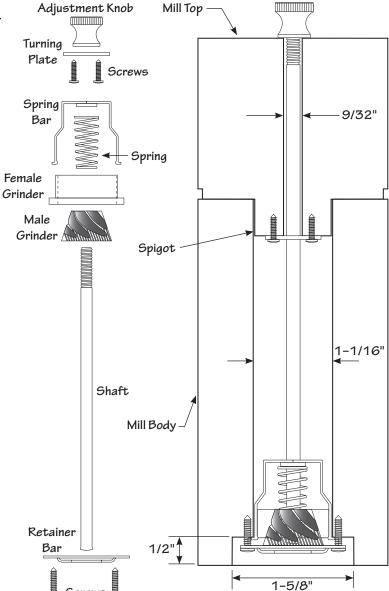
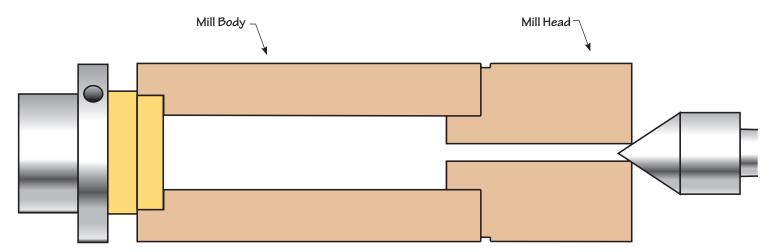


Figure. 4

Turning The Mill Head And Mill Body

- 1. Mount a 2" to 3" diameter by 2" thick waste block on the lathe with a chuck or faceplate.
- **2.** Turn a 3/4" long tenon to fit very snugly into the 1-5/8" dia. hole in the Mill Body. Leave a small shoulder around the tenon. Test the fit of the tenon to the hole until you have the right fit.
- 3. Put the Mill Head spigot into the Mill Body and mount the Mill onto the drive tenon and bring the revoloving center into the 9/32" dia. hole for support. (See Figure 3.)
- **4.** Turn the body to shape making sure not to turn the wall too thin. Sand and finish the blank.
- **5.** Assemble the Pepper Mill according to Figure 4.





1-800-551-8876 www.woodturnerscatalog.com